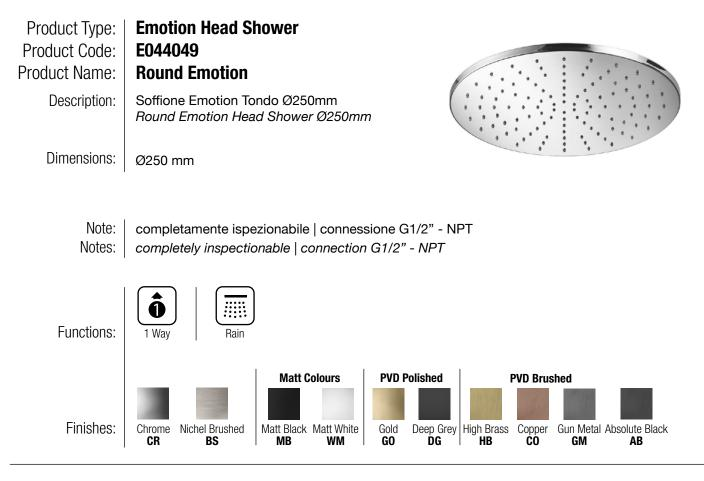
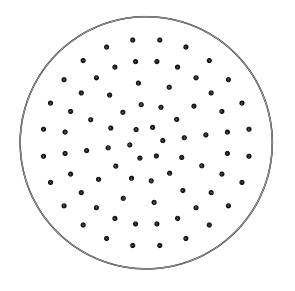
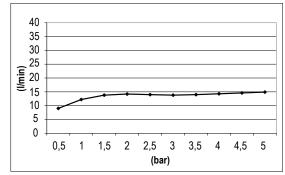
TECHNICAL DATA SHEET 01/02

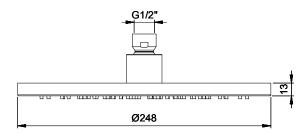


DIMENSIONS









TECHNICAL DATA SHEET 02/02

PRODUCT CARE

To avoid damages to the purchased equipment, please observe the following recommendations for use:

- Clean the plumbing before connecting the device.
- Periodically clean the water blade to avoid any limestone deposits that could compromise the good functioning.

Advice: The installation of a filter and water-softener system improves and extends the life of the devices and of the plant itself.

CLEANING OF METAL PARTS:

For an easy cleaning of the metal parts of the product, simply use a soft cloth moistened in water and soap or an anti-limestone detergent.

To avoid spots caused by calcium in water, we advise drying with a cloth after each use.

Advice: Please use only natural soap-based detergents avoiding those with alcohol, hydrochloric acid or phosphoric acid, bleach, chlorine etc. and those containing abrasive powders.

CERTIFICATIONS



PACKING



RELATED PRODUCTS



Wall Arm with Round Rose E021113 Ø24mm | L350 mm E021115 Ø24mm | L420 mm



Wall Arm with Round Rose **E021118** Ø24mm | L340 mm



Ceiling Arm with Round Rose E021107 Ø24mm | L150 mm E021109 Ø24mm | L300 mm E021111 Ø24mm | L500 mm