







Kitchen

KWC-No.

10.111.102.000FL

10.111.102.700FL

A 190, flexible connection hoses

A 190, flexible connection hoses

Lever mixer

- Lever installation possible on the right or left side
- TouchProtect anti-scald protection thanks to the "double skin" principle

Finish

all chrome

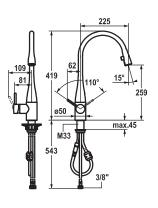
stainless steel

- Pull-out aerator covered
- Neoperl® Caché®
- up to 600 mm pull-out length
- hose surface to fit faucet surface
- Hose guide, swivelling 320°
- EasyLock a pull-out spray that easily slides back into place
- KWC cartridge M 35
- with ceramic discs
- flow rate and temperature continuously variable
- Flexible connection hoses 3/8"
- Fastening by means of threaded sleeve M33 x 1.5
- Mounting hole size ø35 mm















Kitchen

KWC-No.

10.111.103.000FL

10.111.103.700FL

A 225, flexible connection hoses

A 225, flexible connection hoses

Lever mixer

- Lever installation possible on the right or left side
- TouchProtect anti-scald protection thanks to the "double skin" principle

Finish

all chrome

stainless steel

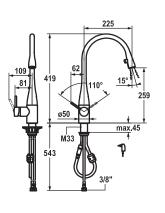
- Pull-out aerator covered
- Neoperl® Caché®
- up to 600 mm pull-out length
- hose surface to fit faucet surface
- Hose guide, swivelling 320°
- EasyLock a pull-out spray that easily slides back into place
- OptimalSpace ample space for washing or working
- KWC cartridge M 35 - with ceramic discs
- flow rate and temperature continuously variable
- Flexible connection hoses 3/8"
- Fastening by means of threaded sleeve M33 x 1.5

















Kitchen with LEDShine

LUMINAQUA

EDELSTAHL

STAINLESS STEEL

Feleme

Lever mixer

KWC-No.

10.121.103.000FL

10.121.103.700FL

- Lever installation possible on the right or left side
- TouchProtect anti-scald protection thanks to the "double" skin" principle
- Pull-out aerator covered
- Neoperl® Caché®
- integrated ON/OFF push-button with automatic shut-off after 45 minutes

Finish

A 225, flexible connection hoses, mains receiver

A 225, flexible connection hoses, mains receiver

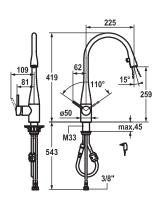
all chrome

stainless steel

- up to 600 mm pull-out length
- hose surface to fit faucet surface
- Hose guide, swivelling 320°
- EasyLock a pull-out spray that easily slides back into place
- OptimalSpace ample space for washing or working KWC cartridge M 35
- with ceramic discs
- flow rate and temperature continuously variable Flexible connection hoses 3/8"
- Fastening by means of threaded sleeve M33 x 1.5
- Mounting hole size ø35 mm Scope of delivery:
- Mains receiver 100-240 V / operating voltage 6.75 V / cable
- length 1100 mm













Kitchen with LEDShine

Lever mixer

KWC-No.

10.121.103.150FL

- Lever installation possible on the right or left side
- TouchProtect anti-scald protection thanks to the "double skin" principle
- Pull-out aerator covered
- Neoperl® Caché®
- integrated ON/OFF push-button with automatic shut-off after 45 minutes

Finish glacier white

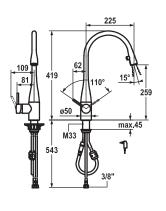
A 225, flexible connection hoses, mains receiver

- up to 600 mm pull-out length
- Hose guide, swivelling 320°
- EasyLock a pull-out spray that easily slides back into place
- OptimalSpace ample space for washing or working
- KWC cartridge M 35 – with ceramic discs
- flow rate and temperature continuously variable
- Flexible connection hoses 3/8"
- Fastening by means of threaded sleeve M33 x 1.5
- Mounting hole size ø35 mm
- Scope of delivery:
- Mains receiver 100-240 V / operating voltage 6.75 V / cable length 1100 mm

Advanced Light Technology













Kitchen with LEDShine

Lever mixer

KWC-No.

10.121.103.151FL

- Lever installation possible on the right or left side
- TouchProtect anti-scald protection thanks to the "double skin" principle
- Pull-out aerator covered
- Neoperl® Caché®
- integrated ON/OFF push-button with automatic shut-off after 45 minutes

Finish

A 225, flexible connection hoses, mains receiver

black chrome-plated

- up to 600 mm pull-out length
- Hose guide, swivelling 320°
- EasyLock a pull-out spray that easily slides back into place
- OptimalSpace ample space for washing or working
- KWC cartridge M 35

 with ceramic discs
- flow rate and temperature continuously variable
- Flexible connection hoses 3/8"
- Fastening by means of threaded sleeve M33 x 1.5
- Mounting hole size ø35 mm
- Scope of delivery:
- Mains receiver 100-240 V / operating voltage 6.75 V / cable length 1100 mm

side the "double